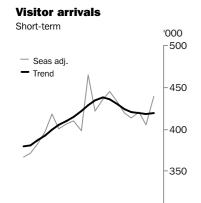


OVERSEAS ARRIVALS AND DEPARTURES

AUSTRALIA

EMBARGO: 11:30AM (CANBERRA TIME) THURS 19 JULY 2001



2000

1999

300

M

2001

JUNE 2001 PRELIMINARY % change % change on Jul 2000 to previous between Jun 2001 May 2001 and Jun 2001 corresponding '000s Jun 2001 '000 period Short-term Visitor arrivals Trend 419.4 0.2 . . Seasonally adjusted 439.3 8.4 Original 365.7 5 061.3 8.8

KEY POINTS

- There were 365,700 short-term visitor arrivals to Australia during June 2001.
- The total number of short-term visitor arrivals for the twelve months to June 2001 amounted to 5.1 million, an increase of 9% compared to the twelve months to June 2000 (4.7 million).
- The trend estimate for short-term visitor arrivals increased for the first time since November 2000.
- New Zealand (16%) was the main source country of short-term visitor arrivals to Australia during the twelve months to June 2001, 5% more than in the twelve months to June 2000.
- Japan (14%) remained the second largest source country of short-term visitor arrivals during the twelve months to June 2001.
- Short-term visitor arrivals from China during the twelve months to June 2001 showed the fastest increase (43%) over the equivalent period ending June 2000.
 Canada showed the second fastest increase (21%).
- Over the past ten years residents departing from Australia and overseas visitors arriving in the country mainly for employment reasons have increased greatly. (For more information see the special article on page 4).

■ For further information about these and related statistics, contact the National Information Service on 1300 135 070, or Amanda Dobson on Canberra 02 6252 5640.

NOTES

FORTHCOMING ISSUES

Final overseas arrival and departure data for August 2000 onwards are not expected to be published before October 2001. Data from passenger cards completed by persons arriving in or departing from Australia, together with other information available to Department of Immigration and Multicultural Affairs (DIMA), serve as a source for statistics on overseas arrivals and departures. DIMA is currently automating the processing of passenger cards and ABS has yet to receive relevant data.

ISSUE	EXPECTED RELEASE DATE
July 2001	21 August 2001
August 2001	20 September 2001
September 2001	23 October 2001

CHANGES IN THIS ISSUE

This issue of 3401.0 contains preliminary estimates of short-term visitor arrivals in August 2000 through to June 2001. There is no final data on short-term visitor arrivals, short-term resident departures and permanent and long-term movements for these months. Only tables 1 and 6 of the standard publication are included.

TREND REVISIONS

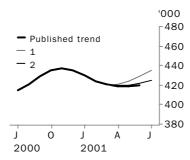
Each time new seasonally adjusted estimates become available, trend estimates of short-term arrivals are revised (see paragraphs 14 to 17 of the Explanatory Notes).

The example in the graph below shows the illustrative scenario and the consequent revisions to previous trend estimates of visitor arrivals.

The seasonally adjusted estimate for:

- 1 July visitor arrivals is 2.90% higher than June, and
- 2 July visitor arrivals is 2.90% lower than June.

VISITOR ARRIVALS



The percentage change of 2.90 was chosen because it represents the average absolute monthly percentage changes between months for visitor arrivals over the last four years.

Dennis Trewin Australian Statistician

MAIN FEATURES

SHORT-TERM MOVEMENTS

VISITOR ARRIVALS

There were an estimated 365,700 short-term visitor arrivals to Australia during June 2001 bringing the total number of visitor arrivals for the twelve months to June 2001 to 5.1 million, 9% higher than the number of overseas visitor arrivals in the twelve months to June 2000 (4.7 million).

The major source countries of short-term visitor arrivals to Australia during the twelve months to June 2001 were New Zealand (16%), Japan (14%), the United Kingdom (12%), the United States of America (10%), Singapore (6%) and Korea (3%). Comparing the twelve months to June 2001 to the corresponding period to June 2000, there were increases in the number of visitor arrivals from nine out of the ten top source countries. The number of short-term visitor arrivals from New Zealand, the main source country, increased by 5% whilst Japan and the United Kingdom, the second and third main source countries, increased by 3% and 10% respectively. The number of short-term visitor arrivals from Taiwan declined by -10%.

Of all countries, the number of short-term visitor arrivals from China showed the fastest increase (43%), followed by Indonesia and Canada (each 21%).

Of the top ten source countries for short-term visitor arrivals during the twelve months to June 2001:

817,400 short-term visitors came from New Zealand an increase of 5%, compared to the twelve months to June 2000;

726,800 came from Japan, an increase of 3%;

 $606,\!900$ came from the United Kingdom, an increase of 10%;

492,900 came from the United States of America, an increase of 13%;

280,900 came from Singapore, an increase of 2%;

167,700 came from Korea, an increase of 20%;

154,900 came from Malaysia, an increase of 5%;

152,200 came from China, an increase of 43%;

148,600 came from Germany, an increase of 1%;

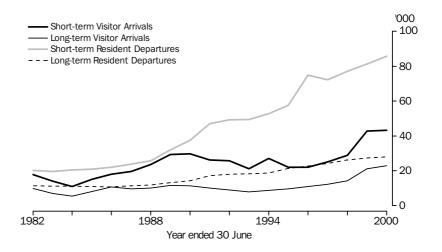
126,300 came from Taiwan, a decrease of 10%.

SHORT-TERM OVERSEAS MOVEMENT FOR EMPLOYMENT¹

Over the past 10 years residents departing from Australia and overseas visitors arriving in the country mainly for employment reasons have increased greatly. In 1989–90, 29,600 short-term (less than 12 months) overseas visitors came for employment reasons, while in 1999–2000 this figure had increased by 46% to 43,200. In the same time frame short-term residents departing Australia for employment reasons increased by 129%, from 37,400 in 1989–90 to 85,800 in 1999–2000.

Long-term movements (12 months or more) showed similar increases, with visitors arriving long-term mainly for employment reasons increasing 100%, from 11,400 people in 1989–1990 to 22,800 people in 1999–2000. Long-term residents departing also showed a large increase, up 96%, from 14,200 people in 1989–90 to 27,900 in 1999–2000. As the largest increase in travel for employment reasons occurred in short-term movements, the remainder of this article focuses on short-term travellers.

SHORT AND LONG-TERM MOVEMENTS MAINLY FOR EMPLOYMENT REASONS



DESTINATION AND SOURCE COUNTRIES

Nine of the top ten popular destinations for Australian residents departing short-term mainly for employment reasons were Asia-Pacific Economic Co-operation (APEC) countries. In 1999–2000, Papua New Guinea was the most popular (18% of all 'employment' departures), followed by the United Kingdom (11%), Hong Kong (9%), the United States of America (8%), Singapore (6%), Indonesia (6%), New Zealand (5%), Japan (4%), Malaysia (4%) and China (3%). Ten years ago New Zealand was the second most popular destination (11%) for residents departing short-term mainly for employment reasons.

For short-term visitor arrivals during 1999–2000, New Zealand was the top source country for those travelling mainly for employment reasons (26% of all 'employment' arrivals), followed by the United Kingdom (22%), the United States of America (7%), Japan (6%), Ireland (5%), and Canada and India (each 3%). The Philippines, South Africa and Germany also became popular source countries during 1999–2000 (each 2%). Ten years ago Singapore, China and France (each 1%) were among the top ten source countries for short-term visitors arriving mainly for employment reasons.

Analysis in this article is restricted to people aged 15–64 years only.

SHORT-TERM OVERSEAS MOVEMENT FOR EMPLOYMENT

DURATION OF STAY

Australian residents departing mainly for employment reasons stay away for much shorter periods than visitor arrivals for the same purpose. The median intended duration of stay (the number of days at which half the travellers stayed for a shorter duration and half stayed for a longer duration) for departures mainly for employment in 1999–2000 was 91 days, compared to 61 days ten years ago. Over the same period, the intended duration of stay for visitor arrivals mainly for employment was 152 days, one day less than in 1989–90.

AGE AND SEX

Residents departing from Australia mainly for employment in 1999-2000 tended to be older, with a median age of 38 years (males 40 years, females 31 years) compared to visitors arriving, with a median age of 29 years (males 31 years, females 27 years). Ten years ago residents departing had a median age of 35 years, compared to 28 years for visitors arriving for employment reasons. Over half (53%) of all short-term visitor arrivals mainly for employment were under 30 years of age, compared to Australian resident departures who were dominated by the 30 and over age group (74%). During 1999–2000, both resident departures (sex ratio of 266 males per 100 females) and visitor arrivals (179 males per 100 females) for employment reasons were predominantly male. For both arrivals and departures the sex ratio varied quite markedly by age. Sex ratios for resident departures peaked at 937 males per 100 females in the 55-59 age group, compared to arrivals which peaked at 393 males per 100 females in the 40-44 age group. For both departures and arrivals the 15-19 age group recorded the lowest sex ratio, with 74 and 110 males per 100 females respectively. The only other age group which contained more females than males was Australian resident departures aged 20-24, with 86 males per 100 females.

AGE-SEX STRUCTURE — 1999-2000

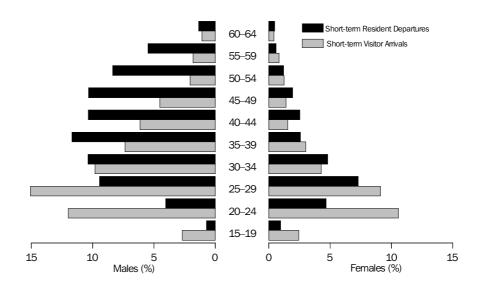


TABLE 1. TOTAL MOVEMENT—ARRIVALS: CATEGORY OF MOVEMENT

		_				Short-term a	' '		
	_	Long-term a		Total permanent		('000	Overseas	Overseas	Total
	Permanent arrivals	Australian	Overseas	and long-term arrivals	Australian	Overseas visitors	visitors (Seasonally	visitors (Trend	arrivals (a)
Period	Settlers	residents	visitors	arrivais	residents	(original)	(seasonany adjusted b)	estimate c)	('000)
Year ended 31 December -						(****3*****)	inginite in a /		
1998	81,070	75,320	112,000	268,380	3,143.9	4,167.2			7,579.5
1999	87,140	76,130	125,730	289,000	3,226.1	4,459.5			7,974.6
2000 p	n.y.a	n.y.a	n.y.a	n.y.a	n.y.a	4,946.2			n.y.a.
Year ended 30 June —									
1999	84,140	67,910	119,890	271,950	3,191.6	4,288.0			7,751.6
2000	92,270	79,650	133,200	305,120	3,299.9	4,651.8			8,255.9
2001 p	n.y.a	n.y.a	n.y.a	n.y.a	n.y.a	5,061.3			n.y.a
2000 —									
April	7,800	6,080	8,440	22,320	279.6	405.6	418.4	399.2	707.5
May	7,010	4,560	7,550	19,120	256.1	319.3	400.7	405.0	594.5
June	7,310	5,520	8,150	20,980	246.4	347.9	406.2	409.8	615.3
July	8,240	6,690	19,790	34,720	330.4	429.0	409.5	414.8	794.2
August p	n.y.a	n.y.a	n.y.a	n.y.a	n.y.a	368.3	398.6	421.3	n.y.a
September p	n.y.a	n.y.a	n.y.a	n.y.a	n.y.a	406.5	465.3	428.7	n.y.a
October p	n.y.a	n.y.a	n.y.a	n.y.a	n.y.a	435.6	421.6	434.7	n.y.a
November p	n.y.a	n.y.a	n.y.a	n.y.a	n.y.a	460.9	435.3	437.4	n.y.a
December p	n.y.a	n.y.a	n.y.a	n.y.a	n.y.a	565.7	444.8	435.3	n.y.a
2001 —									
January p	n.y.a	n.y.a	n.y.a	n.y.a	n.y.a	425.9	432.4	429.9	n.y.a
February p	n.y.a	n.y.a	n.y.a	n.y.a	n.y.a	438.7	419.9	424.2	n.y.a
March p	n.y.a	n.y.a	n.y.a	n.y.a	n.y.a	434.5	413.7	420.7	n.y.a
April p	n.y.a	n.y.a	n.y.a	n.y.a	n.y.a	402.6	420.7	419.0	n.y.a
May p	n.y.a	n.y.a	n.y.a	n.y.a	n.y.a	328.0	405.4	418.6	n.y.a
June p	n.y.a	n.y.a	n.y.a	n.y.a	n.y.a	365.7	439.3	419.4	n.y.a

⁽a) Figures for short-term movement are based on a sample and are subject to sampling error. See paragraphs 9 and 10 of the Explanatory Notes for more detail.

⁽b) See paragraphs 14 and 15 of the Explanatory Notes.

⁽c) See paragraphs 16 and 17 of the Explanatory Notes.

${\bf TABLE~6.~SHORT\text{-}TERM~MOVEMENT(a) -- ARRIVALS~OF~OVERSEAS~VISITORS}$ COUNTRY OF RESIDENCE(b)

('000')

	Quarter end			Twelve mon	ths		Month of	,
	30 June			to June			June	
Country of residence(b)	2000	2001p	% change	2000	2001p	% change	2000	2001p
OCEANIA & ANTARCTICA —								
New Zealand	215.1	198.5	-7.7	775.8	817.4	5.4	73.4	68.9
Total	246.0	230.2	-6.4	911.6	955.7	4.8	83.2	79.1
EUROPE & THE FORMER USSR —								
Germany	25.1	25.8	2.9	147.6	148.6	0.7	6.9	7.2
Italy	8.4	7.4	-11.0	54.5	56.1	2.9	3.1	2.8
Netherlands	8.3	8.5	3.0	55.4	62.4	12.6	2.1	2.3
Sweden	4.6	4.2	-7.2	33.1	36.8	11.2	1.5	1.4
Switzerland	7.0	7.3	4.3	47.6	48.6	2.1	1.8	2.2
United Kingdom	105.1	111.8	6.4	554.1	606.9	9.5	25.8	36.8
Total	201.3	207.7	3.1	1 129.6	1 233.4	9.2	56.2	68.4
MIDDLE EAST & NORTH AFRICA -	_							
Total	8.9	10.4	17.1	53.0	61.8	16.6	3.9	4.1
SOUTHEAST ASIA —								
Indonesia	19.3	18.4	-4.7	84.4	101.6	20.5	6.7	6.8
Malaysia	37.2	39.5	6.2	147.4	154.9	5.1	8.7	9.7
Philippines	11.9	9.7	-18.3	39.6	35.5	-10.3	2.7	2.1
Singapore	73.8	78.3	6.0	276.5	280.9	1.6	32.4	33.5
Thailand	22.9	25.3	10.3	67.9	78.6	15.7	3.4	4.1
Total	170.3	176.4	3.6	635.0	673.9	6.1	55.5	57.9
NORTHEAST ASIA —								
China	25.7	32.9	27.8	106.3	152.2	43.1	8.2	8.6
Japan	154.9	157.8	1.9	705.7	726.8	3.0	48.6	50.0
Korea	32.9	36.7	11.3	139.4	167.7	20.4	9.6	11.3
Taiwan	36.2	34.2	-5.5	140.6	126.3	-10.2	12.1	13.4
Total	285.6	297.6	4.2	1 243.7	1 333.0	7.2	90.4	95.0
THE AMERICAS —								
Canada	14.3	16.7	17.1	80.0	97.0	21.3	4.0	4.4
United States of America	105.9	109.5	3.5	435.4	492.9	13.2	41.9	42.7
Total	127.7	133.8	4.8	550.0	637.4	15.9	48.4	49.3
AFRICA (excluding North Africa) —								
South Africa	13.9	14.7	5.6	57.6	68.3	18.7	3.9	4.5
Total	17.6	18.4	4.7	72.3	89.6	23.9	5.0	5.4
Total	1 074.9	1 096.3	2.0	4 653.8	5 061.3	8.8	347.8	365.7

⁽a) Figures for short-term movement are based on a sample and are subject to sampling error. See paragraphs 9 and 10 of the Explanatory Notes for more detail.

⁽b) See paragraphs 4, 6 and 7 of the Explanatory Notes.

INTRODUCTION

1 This publication contains statistics of persons arriving in, and departing from, Australia, together with the major characteristics of travellers. More detailed statistics can be made available on request (see paragraph 21).

SOURCE OF THE STATISTICS

- **2** Persons arriving in, or departing from, Australia provide information in the form of incoming and outgoing passenger cards (see Appendix 1). Incoming persons also provide information in visa applications, apart from people travelling as Australian and New Zealand citizens. These and other information available to the Department of Immigration and Multicultural Affairs (DIMA) serve as a source for statistics of overseas arrivals and departures.
- **3** In July 1998, DIMA revised the incoming and outgoing passenger cards and associated procedures as well as computer systems. Following these changes, some questions on the passenger cards were not compulsory and answers to these questions were not checked by Customs officers. The question on marital status was deleted. Data on marital status is now derived from visa applications (only for certain visa classes) and is therefore not available for Australian or New Zealand citizens. The changes also affect the data for 'Previous country of residence' which is imputed for Australian and New Zealand citizens. For more information see the May 1998 issue of this publication. Since July 1998, there have been additional minor changes to both passenger cards.
- **4** The preliminary estimates of visitor arrivals by country of residence (see Table 6, page 7) are based on data from DIMA's Travel and Immigration Processing System (TRIPS). The TRIPS system produces a limited range of data, including country of citizenship, which is used by ABS to produce preliminary estimates by country of usual residence. These preliminary estimates will be revised in the next issue of this publication, when final data is available. For more information see pages 3 and 4 of the June 1997 and the September 1998 issues of this publication.
- **5** The statistics in this publication relate to the number of movements of travellers rather than the number of travellers (i.e. multiple movements of individual persons during a given reference period are each counted separately). The statistics exclude the movements of operational air and ships' crew, of transit passengers who pass through Australia but are not cleared for entry, and of passengers on pleasure cruises commencing and finishing in Australia aboard ships not then engaged on regular voyages. Similarly, these statistics exclude those persons not travelling under standard visa conditions, such as 'boat people' and the 1999 intake of Kosovo refugees.

COUNTRY CLASSIFICATION

- **6** The classification of countries in this publication is the *Australian Standard Classification of Countries for Social Statistics* (ASCCSS). For more detailed information refer to the ABS publication *Australian Standard Classification of Countries for Social Statistics* (Cat. no. 1269.0).
- **7** The statistics on country of birth, citizenship, residence or main destination have certain limitations because of reporting on passenger cards. For instance, United Kingdom includes England, Scotland and Wales. Similarly Korea includes both the Republic of Korea and the Democratic People's Republic of Korea.

SCOPE

STATE AND TERRITORY CLASSIFICATION

8 Following the 1992 amendment to the *Acts Interpretation Act* to include the Indian Ocean Territories of Christmas Island and the Cocos (Keeling) Islands as part of geographic Australia, population estimates commencing with the September quarter 1993 include estimates for these two territories. To reflect this change, another category of the State/Territory classification has been created, known as Other Territories. Other Territories includes Jervis Bay Territory, Christmas Island and the Cocos (Keeling) Islands.

ESTIMATION METHOD

- **9** Overseas arrival and departure statistics are derived from a combination of full enumeration and sampling. All permanent movements and all movements with a duration of stay of one year or more are fully enumerated. All movements with a duration of stay of less than one year are sampled. Statistics relating to these movements are therefore estimates which may differ from statistics which would have been obtained if details of all these movements had been processed.
- **10** Since January 1997 variable sample skips have been used in the selection of records to be sampled. Separate skips are applied for each country of citizenship and the skips may vary for each processing month. Over a year about 3.5% of all short term movements are selected for sampling.
- **11** The statistics in this publication have been rounded to the nearest 100 for short-term movements and to the nearest 10 for permanent and long-term movements. In tables showing both short-term and permanent and long-term movements the total movements have been rounded to the nearest 100. The sums of the components may, due to rounding, not add exactly to totals.

CORRECTIONS AND

- **12** The imprecision due to sampling errors should not be confused with errors arising from imperfections in reporting, which may occur in any data collection, whether sampled or not. Every effort is made to minimise such errors, both through careful design of the passenger cards and through checks on the information once it is received. During the edit process some items are corrected where they conflict with other known information. Missing replies to certain items such as age and country of birth are also imputed by reference to other related items.
- **13** Errors of this kind differ from discrepancies arising from the fact that certain information reflects the travellers' intentions at the time the passenger cards were completed. These intentions are, of course, subject to change. Particularly affected is the distinction between permanent and temporary movement and in the latter case, length of intended stay, country in which most time will be spent and main reason for journey.

SEASONAL ADJUSTMENT AND TREND ESTIMATES

- **14** Original and seasonally adjusted short-term overseas visitor arrivals are shown in Table 1. In the seasonally adjusted series, account has been taken of normal seasonal factors and trading day effects (arising from the varying numbers of Sundays, Mondays, Tuesdays etc. in the month) and the effect of movement in the date of Easter which may, in successive years, affect figures for different months.
- 15 Seasonal adjustment is a means of removing the estimated effects of normal seasonal variation from the series so that the effects of other influences on the series may be more clearly recognised. Seasonal adjustment procedures do not aim to remove the irregular or non-seasonal influences which may be present in any particular month, such as the effect of major sporting and cultural events, changes in airfares and the fluctuation of \$A relative to other currencies. Irregular influences that are highly volatile can make it difficult to interpret the movement of the series even after adjustment for seasonal variation.
- 16 The trend estimates for short-term overseas visitor arrivals are shown in Table 1. These trend estimates are derived by applying a 13–term Henderson-weighted moving average to all months of the respective seasonally adjusted series except the first and last six months. Trend series are created for the last six months by applying surrogates of the Henderson weighted moving average to the seasonally adjusted series.
- **17** While this technique enables smoothed data for the latest period to be produced, it does result in revisions to the smoothed series, principally of recent months, as additional observations become available. There may also be revisions as a result of the re-estimation of the seasonal factors. For further information, see *A Guide to Interpreting Time Series—Monitoring 'Trends', an Overview* (Cat. no. 1348.0).

RELATED PUBLICATIONS

- **18** Users of these statistics may also wish to refer to the following ABS publications:
- Australian Demographic Statistics (Cat. no. 3101.0)—issued quarterly
- Migration, Australia (Cat. no. 3412.0)—issued annually
- *Tourism Indicators, Australia* (Cat. no. 8634.0)—issued quarterly.
- **19** Related statistics are also published by the Department of Immigration and Multicultural Affairs, the Department of Transport and Regional Services and the Bureau of Tourism Research.
- **20** Current publications produced by the ABS are listed in the *Catalogue of Publications and Products, Australia* (Cat. no. 1101.0). The ABS also issues, on Tuesdays and Fridays, a *Release Advice* (Cat. no. 1105.0) which lists publications to be released in the next few days. Both are available from any ABS office or the ABS website.

ADDITIONAL STATISTICS AVAILABLE

21 As well as the statistics included in this and related publications, other relevant unpublished data are available for the following variables:

Citizenship (Nationality)

Country of birth

Age (Date of birth)

Sex

Marital status (not available for Australia or New Zealand citizens)

Category of travel

Permanent migrant

Previous/future country of residence

State of intended address/lived

Overseas visitor

Intended/actual length of stay

Main reason for journey

Country of residence

State of intended address/in which most time spent

Australian residents

Intended/actual length of stay overseas

Country spent/intend to spend most time abroad

State or Territory of intended address/State or Territory lived

Occupation (not available for short-term movements)

Country of embarkation/disembarkation

Airport/Port of arrival/departure

Arrival/departure date

Intention to live in Australia for next 12 months (not available for short-term movements)

22 This publication draws extensively on information provided by the Department of Immigration and Multicultural Affairs. This continued cooperation is very much appreciated: without it, the statistics published would not be available. Information received by the ABS is treated in strict confidence as required by the *Census and Statistics Act 1905*.

SYMBOLS AND OTHER USAGES

nil or rounded to zero

not applicable
p
preliminary
n.a.
not available
n.f.d.
not further defined
n.y.a.
not yet available

r revised

GLOSSARY

Australian resident

Australian residence is self-defined as reported by travellers when completing Incoming and Outgoing Passenger Cards.

Category of movement

Overseas Arrivals and Departures are classified according to length of stay (in Australia or overseas), recorded in months and days by travellers on passenger cards. There are three main *categories of movement*:

- permanent movements
- long-term movements
- short-term movements.

A significant number of travellers (i.e. overseas visitors to Australia on arrival and Australian residents going abroad) state exactly 12 months or one year as their intended period of stay. Many of them stay for less than that period and on their departure from, or return to, Australia are therefore classified as short-term. Accordingly in an attempt to maintain consistency between arrivals and departures, movements of travellers who report their actual or intended period of stay as being one year exactly are randomly allocated to long-term or short-term, in proportion to the number of movements of travellers who report their actual length of stay as up to one month more, or one month less, than one year.

Country of residence

Country of residence refers to the country in which travellers regard themselves as living or as last having lived.

Intended length of stay

On arrival in Australia, all overseas visitors are asked to state their 'Intended length of stay in Australia'. On departure from Australia, all Australian residents are asked to state their 'Intended length of stay overseas'.

Long-term arrivals

Long-term arrivals comprise:

- overseas visitors who intend to stay in Australia for 12 months or more (but not permanently); and
- Australian residents returning after an absence of 12 months or more overseas.

Long-term departures

Long-term departures comprise:

- Australian residents who intend to stay abroad for 12 months or more (but not permanently); and
- overseas visitors departing who stayed 12 months or more in Australia.

Main destination

Australian residents travelling overseas are asked on departure for the name of the country in which they intend to spend most time.

GLOSSARY

Main reason for journey

On arrival in, or departure from, Australia all overseas visitors and Australian residents are asked to state their main reason for journey. From September 1994, all statistics relating to *main reason for journey* have been published using the following categories:

- convention/conference
- business
- visiting friends/relatives
- holiday
- employment
- education
- other

In tabulations of data collected before September 1994, the 'Other' category includes 'In transit' and the 'Holiday' category includes both 'Student vacation' and 'Accompanying business visitor'.

State/Territory of address/lived

Overseas visitors are asked on arrival in Australia for their State of intended address. On departure from Australia overseas visitors are asked the State where they spent most time.

Australian residents are asked on departure for the State in which they live/lived. Residents returning to Australia are asked for their State of intended address.

Overseas Arrivals and Departures (OAD)

Overseas Arrivals and Departures refer to the arrival or departure of Australian residents or overseas visitors, through Australian airports (or sea ports), which have been recorded on Incoming or Outgoing Passenger Cards. Statistics on Overseas Arrivals and Departures relate to the number of movements of travellers rather than the number of travellers (i.e. the multiple movements of individual persons during a given reference period are all counted).

Permanent arrivals

Permanent arrivals (settlers) comprise:

travellers who hold migrant visas (regardless of stated intended period of stay);

- New Zealand citizens who indicate an intention to settle; and
- those who are otherwise eligible to settle (e.g. overseas born children of Australian citizens).

This definition of settlers is used by the Department of Immigration and Multicultural Affairs. Prior to 1985 the definition of settlers used by the ABS was the stated intention of the traveller only. Numerically the effect of the change in definition is insignificant. The change was made to avoid the confusion caused by minor differences between data on settlers published separately by the ABS and the Department of Immigration and Multicultural Affairs.

Permanent departures

Permanent departures are Australian residents (including former settlers) who on departure state that they intend to settle permanently in another country.

Short-term arrivals

Short-term arrivals comprise:

- overseas visitors whose intended stay in Australia is less than 12 months; and
- Australian residents returning after an absence of less than 12 months overseas.

Short-term departures

Short-term departures comprise:

- Australian residents who intend to stay abroad for less than 12 months; and
- overseas visitors departing who stayed less than 12 months in Australia.

STANDARD ERRORS

RELIABILITY OF ESTIMATES

- **1** Estimates based on a sample are subject to sampling variability i.e. they may differ from those that would be obtained from full enumeration.
- **2** The sampling error associated with any estimate can be estimated from the sample results and one measure so derived is the standard error. Given an estimate and the standard error on that estimate, there are about two chances in three that the sample estimate will differ by less than one standard error from the figure that would have been obtained from full enumeration, and about nineteen chances in twenty that the difference will be less than two standard errors. The relative standard error is the standard error of the estimate expressed as a percentage of the estimate.
- **3** It would be impractical to publish estimates of standard errors for all figures in individual tables. However, the following tables of standard errors and relative standard errors give an indication of the magnitude of the sampling error associated with any estimate of a particular size for short-term and total movement.

APPROXIMATE STANDARD ERRORS ON ESTIMATES FOR STRATIFIED SAMPLE

Estimated			SHORT-TERM ARRIVAL OR DEPARTURE OF OVERSEAS VISITORS Relative		TOTAL ARRIVALS OR DEPARTURES Relative	
number of	Standard	standard	Standard	standard	Standard	standard
persons	error	error	error	error	error	error
	no.	%	no.	%	no.	%
10 000	550	6	490	5	550	6
5 000	450	9	330	7	410	8
2 000	280	14	230	11	250	13
1 000	200	20	150	15	170	17
750	180	24	140	19	150	20
500	130	26	110	22	125	25
400	120	30	100	25	115	29
300	110	36	84	28	97	32
200	90	45	70	35	80	40
100	63	63	49	49	56	56

- **4** An example of the use of this table is as follows. If the estimate of the number of Australian resident departures for short-term visits abroad is 500, then the standard error on this estimate is 130 i.e. there are two chances in three that the actual number of Australian resident departures for short-term visits abroad will lie between 370 and 630 and nineteen chances in twenty that it will lie between 240 and 760.
- **5** The larger the size of an estimate the smaller the relative standard error. For any estimate of greater than 10,000 the relative standard error will be less than 6%.

STANDARD ERRORS

RELIABILITY OF ESTIMATES continued

- **6** The estimate of the difference between an estimate in two different periods or between different estimates from the same period is also subject to sampling error. The standard error on the difference between any two estimates which are subject to sampling error can be approximated by using the larger standard error of the estimates inflated by a factor of 1.4.
- **7** An example of the use of this procedure is as follows. Assume the estimates of the number of arrivals to Australia from Taiwan during January 1994 and January 1995 are 1,500 and 750 respectively. The difference between the 1994 and 1995 figures is 750 and the standard errors on these estimates are approximately 190 and 140. The standard error on the difference is approximately 266 (1.4 x 190), and there are nineteen chances in twenty that the estimate of the difference between the two years will lie between 218 and 1,282.

APPENDIX 1— PASSENGER CARDS(a)

Incoming passenger card • Austr	ralia YOU MUST ANSWER EVERY QUESTION – IF UNSURE, 🔀 Yes
PLEASE COMPLETE IN ENGLISH	► Are you bringing into Australia:
Family/surname	1. Goods that may be prohibited or subject to restrictions, such as
Given names	medicines, steroids, firearms, weapons of any kind or illicit drugs? Yes No 2. More than 1125ml of alcohol or 250gm of tobacco products? Yes No
Passport number	3. Goods obtained overseas or purchased duty or tax free in Australia
	with a combined total price of more than AUD\$400, including gifts?
	4. Goods/samples for business/commercial use? Yes No No
Flight number or name of ship	5. AUD\$10,000 or more in Australian or foreign currency equivalent? Yes No
Intended address in Australia	6. Food of any type – includes dried, fresh, preserved, cooked, uncooked – anything you can eat or cook?
	— anything you can eat or cook? Yes □ No □ 7. Wooden articles, parts of plants, traditional medicines or herbs, seeds,
State ,	bulbs, straw, nuts? Yes No
Do you intend to live in Australia for	Animals, parts of animals and products in contact with animals including
the next 12 months? Yes	No equipment, eggs, biologicals, specimens, birds, fish, insects, coral, shells, bees, bee products, pet food? Yes No
If you are NOT an Australian citizen:	9. Soil, or articles with soil attached, i.e. sporting equipment, shoes, etc? Yes No
Do you suffer from tuberculosis? Yes	No ☐ ▶ 10. Have you visited a farm outside Australia in the past 30 days? Yes ☐ No ☐
Do you have any criminal conviction/s? Yes	No ☐ ▶ 11. Have you been in Africa or South America in the last 6 days? Yes ☐ No ☐
DECLARATION	YOUR SIGNATURE
The information I have given is true, correct and	DAY MONTH YEAR TURN OVER
complete. I understand failure to answer any	THE CARD
questions may have serious consequences.	English
NCOMING CARD – BACK	
I BACK	
	-
PLEASE COMPLETE IN ENGLISH PLEASE X	AND ANSWER A OR B OR C
In which country did you	
board this flight or ship? Migrati permar	nently 15 Visitor or temporary entrant 16 Resident returning
to Aust	
What is your usual occupation?	► Your intended length of OR Country where you
	stay in Australia spent most time abroad
Nationality as shown on passport	▶ Your country of residence
nationality as shown on passport	➤ Your main reason for coming to Australia (X one only)
DAY MONTH VEAD	Convention/conference 1 Employment 4 Holiday 7
Date DAY MONTH YEAR	Business 2 Education 5 Other 8 BOTH SIDES OF THIS CARD.
Date Of birth DAY MONTH YEAR	Business 2 Education 5 Other 8 BOTH SIDES OF THIS CARD.
of birth Information sought on this form is required to administer immigration	Business 2 Education 5 Other 8 Visiting friends or relatives 3 Exhibition 6 BOTH SIDES OF THIS CARD. PRESENT THIS CARD ON ARRIVAL WITH YOUR PASSPORT. © Commonwealth of Australia 1999
Date of birth Information sought on this form is required to administer immigration quarantine, statistical, health, wildlife and currency laws of Australia	Business 2 Education 5 Other 8 Visiting friends or relatives 3 Exhibition 6 BOTH SIDES OF THIS CARD. PRESENT THIS CARD ON ARRIVAL WITH YOUR PASSPORT. © Commonwealth of Australia 1999 and its collection is
Date of birth Information sought on this form is required to administer immigration quarantine, statistical, health, wildlife and currency laws of Australia authorised by legislation. It will be disclosed only to agencies administrate that the control of the co	Business 2 Education 5 Other 8 Visiting friends or relatives 3 Exhibition 6 BOTH SIDES OF THIS CARD. PRESENT THIS CARD ON ARRIVAL WITH YOUR PASSPORT. © Commonwealth of Australia 1999 and its collection is
Date of birth Information sought on this form is required to administer immigration quarantine, statistical, health, wildlife and currency laws of Australia andurbrised by legislation. It will be disclosed only to agencies administ	Business 2 Education 5 Other 8 Visiting friends or relatives 3 Exhibition 6 BOTH SIDES OF THIS CARD. PRESENT THIS CARD ON ARRIVAL WITH YOUR PASSPORT. © Commonwealth of Australia 1999 and its collection is
Date of birth Information sought on this form is required to administer immigration quarantine, statistical, health, wildlife and currency laws of Australia authorised by legislation. It will be disclosed only to agencies administrate on the control of the cont	Business 2 Education 5 Other 8 Visiting friends or relatives 3 Exhibition 6 BOTH SIDES OF THIS CARD. PRESENT THIS CARD ON ARRIVAL WITH YOUR PASSPORT. © Commonwealth of Australia 1999 and its collection is
Date of birth Information sought on this form is required to administer immigration quarantine, statistical, health, wildlife and currency laws of Australia authorised by legislation. It will be disclosed only to agencies administrated to receive it under Australian law. The leaflet Safe personal information is available at Australian ports and airports.	Business 2 Education 5 Other 8 Visiting friends or relatives 3 Exhibition 6 Son, customs, and its collection is stering these areas guarding your BOTH SIDES OF THIS CARD. PRESENT THIS CARD ON ARRIVAL WITH YOUR PASSPORT. © Commonwealth of Australia 1999 15 (Design date 11/99)
Date of birth	Business 2 Education 5 Other 8 Visiting friends or relatives 3 Exhibition 6 September 2 Education 5 Other 8 Wishing friends or relatives 4 Education 5 Other 8 September 2 Education 5 Other 8 September 2 Education 6 Other 8 Sep
Date of birth	Business 2 Education 5 Other 8 Visiting friends or relatives 3 Exhibition 6 September 2 Education 5 Other 8 Visiting friends or relatives 3 Exhibition 6 September 2 Education 5 Other 8 September 2 Education 6 Other 8 September
Date of birth	Business 2 Education 5 Other 8 Visiting friends or relatives 3 Exhibition 6 PRESENT THIS CARD. PRESENT THIS CARD ON ARRIVAL WITH YOUR PASSPORT. © Commonwealth of Australia 1999 and its collection is stering these areas guarding your 15 (Design date 11/99) PLEASE AND ANSWER D OR E OR F D Visitor or temporary departing temporarily Australian resident departing temporarily
Date of birth	Business 2 Education 5 Other 8 Visiting friends or relatives 3 Exhibition 6 Son, customs, and its collection is stering these areas guarding your PLEASE AND ANSWER D OR E OR F Australian resident departing temporarily Australian resident departing temporarily Australian resident departing temporarily F Australian resident departing temporarily
Date of birth	Business 2 Education 5 Other 8 Visiting friends or relatives 3 Exhibition 6 PRESENT THIS CARD. PRESENT THIS CARD. PRESENT THIS CARD ON ARRIVAL WITH YOUR PASSPORT. © Commonwealth of Australia 1999 15 (Design date 11/99) PLEASE AND ANSWER D OR E OR F D Visitor or temporary entrant departing the property entrant departing the property of the pro
Date of birth	Business 2 Education 5 Other 8 Visiting friends or relatives 3 Exhibition 6 Son, customs, and its collection is stering these areas guarding your PLEASE AND ANSWER D OR E OR F D Visitor or temporary entrant departing the where PLEASE AND ANSWER D OR E OR F City or State where BOTH SIDES OF THIS CARD. PRESENT THIS CAR
Date of birth	Business 2 Education 5 Other 8 Visiting friends or relatives 3 Exhibition 6 PRESENT THIS CARD. PRESENT THI
Date of birth	Business 2 Education 5 Other 8 Visiting friends or relatives 3 Exhibition 6 Son, customs, and its collection is stering these areas guarding your PLEASE AND ANSWER D OR E OR F D Visitor or temporary departing temporarily departing temporarily departing temporarily love over the collection is sering these areas guarding temporarily departing temporarily love over the collection is sering these areas guarding your from the collection is sering these areas guarding your from the collection is sering these areas guarding temporarily love in the collection is sering these areas guarding the collection is sering the collection is sering these areas guarding the collection is sering the collect
Date of birth	Business 2 Education 5 Other 8 Visiting friends or relatives 3 Exhibition 6 Son, customs, and its collection is stering these areas guarding your PLEASE AND ANSWER D OR E OR F D Visitor or temporary entrant departing temporarily entrant depar
Date of birth	Business 2 Education 5 Other 8 Visiting friends or relatives 3 Exhibition 6 Seminary Customs, and its collection is stering these areas guarding your PLEASE AND ANSWER D OR E OR F D Visitor or temporary entrant departing temporarily entrant departing temporarily entrant departing temporary entrant ent
Date of birth	Business 2 Education 5 Other 8 Visiting friends or relatives 3 Exhibition 6 **Commonwealth of Australia 1999** **Commonwealth of Australia 1999** **The property of the permanently
Date of birth Information sought on this form is required to administer immigratio quarantine, statistical, health, wildlife and currency laws of Australia a authorised by legidation. It will be disclosed only to agencies adminis and those entitled to receive it under Australian and. The leaflet Safet personal information is available at Australian ports and airports. DUTGOING CARD Outgoing passenger card • Australia PLEASE COMPLETE IN ENGLISH Family/surname Given names Given names Passport number Flight number or name of ship	Business 2 Education 5 Other 8 Visiting friends or relatives 3 Exhibition 6 Visiting friends or relatives 3 Exhibition 6 Commonwealth of Australia 1999 15 (Design date 11/99) PLEASE AND ANSWER D OR E OR F D Visitor or temporary entrant departing temporarily entrant departing temporarily entrant departing City or State where you spent most time
Date of birth	Business 2 Education 5 Other 8 Visiting friends or relatives 3 Exhibition 6 PRESENT THIS CARD. PRESENT THI
Date of birth	Business 2 Education 5 Other 8 Visiting friends or relatives 3 Exhibition 6 Divisiting friends or relatives 3 Exhibition 6 Commonwealth of Australia 1999 15 (Design date 11/99) PLEASE AND ANSWER D OR E OR F D Visitor or temporary entrant departing temporarily entrant departing to you live? City or State where you spent most time In which State do you live? Intended length of YEARS MONTHS DAYS Intended length of YEARS MONTHS DAYS Country where you will spend most time abroad Main reason for overseas travel (X one only) Convention/conference 1 Employment 5 Business 2 Education 6
Date of birth	Business 2 Education 5 Other 8 Visiting friends or relatives 3 Exhibition 6 District friends or relatives 3 Exhibition 6 Visiting friends or relatives 3 Exhibition 6 PRESENT THIS CARD. PRESENT THIS C
Date of birth	Business 2 Education 5 Other 8 Visiting friends or relatives 3 Exhibition 6 Divisiting friends or relatives 3 Exhibition 6 Commonwealth of Australia 1999 15 (Design date 11/99) PLEASE AND ANSWER D OR E OR F D Visitor or temporary entrant departing temporarily entrant departing to you live? City or State where you spent most time In which State do you live? Intended length of YEARS MONTHS DAYS Intended length of YEARS MONTHS DAYS Country where you will spend most time abroad Main reason for overseas travel (X one only) Convention/conference 1 Employment 5 Business 2 Education 6
Date of birth	Business 2 Education 5 Other 8 Visiting friends or relatives 3 Exhibition 6 Visiting friends or relatives 3 Exhibition 6 Commonwealth of Australia 1999 15 (Design date 11/99) PLEASE AND ANSWER D OR E OR F D Visitor or temporary entrant departing temporarily D Visitor or temporary entrant departing temporarily entrant departing temporarily entrant departing temporarily D Visitor or temporary entrant departing temporarily entrant departing temporarily E Australian resident departing permanently NSW Vic Old Australian Vic Old Old Australian Vic Old Old Vic Old Australian Vic Old Old Old Vic Old
Date of birth	Business 2 Education 5 Other 8 Visiting friends or relatives 3 Exhibition 6 PRESENT THIS CARD. PRESENT THI
Date of birth	Business 2 Education 5 Other 8 Visiting friends or relatives 3 Exhibition 6 Both Sides of this CARD. PRESENT THIS CARD. PR

(a) Incoming card used from November 1999. Outgoing card used from July 2000 when a new question on currency was added to the reverse side. See paragraph 3 of the Explanatory Notes for information on passenger card changes.

FOR MORE INFORMATION...

INTERNET www.abs.gov.au the ABS web site is the best place to

start for access to summary data from our latest publications, information about the ABS, advice about upcoming releases, our catalogue, and Australia Now—a

statistical profile.

LIBRARY A range of ABS publications is available from public and

tertiary libraries Australia-wide. Contact your nearest library to determine whether it has the ABS statistics you require, or visit our web site for a list of libraries.

CPI INFOLINE For current and historical Consumer Price Index data,

call 1902 981 074 (call cost 77c per minute).

DIAL-A-STATISTIC For the latest figures for National Accounts, Balance of

Payments, Labour Force, Average Weekly Earnings, Estimated Resident Population and the Consumer Price Index call 1900 986 400 (call cost 77c per minute).

INFORMATION SERVICE

Data which have been published and can be provided within five minutes are free of charge. Our information consultants can also help you to access the full range of ABS information—ABS user-pays services can be tailored to your needs, time frame and budget. Publications may be purchased. Specialists are on hand to help you with analytical or methodological advice.

PHONE **1300 135 070**

EMAIL client.services@abs.gov.au

FAX 1300 135 211

POST Client Services, ABS, GPO Box 796, Sydney 1041

WHY NOT SUBSCRIBE?

ABS subscription services provide regular, convenient and prompt deliveries of ABS publications and products as they are released. Email delivery of monthly and quarterly publications is available.

PHONE 1300 366 323

EMAIL subscriptions@abs.gov.au

FAX 03 9615 7848

POST Subscription Services, ABS, GPO Box 2796Y, Melbourne 3001

......

© Commonwealth of Australia 2001



RRP \$18.50